Meeting: City of Mayville Community Development Authority

Place: MAYVILLE CITY HALL, 15 S. SCHOOOL ST.

Date: Wednesday, April 26, 2023

Time: 6:00 pm

### Minutes April 26, 2023

1. Chairperson Lodahl called meeting to order and roll call at 6:00 p.m. Committee Member(s) present: Chairperson Nicolas Lodahl, Lisa Neumann, Alderperson Kim Olson, Alderperson Bob Smith. Member(s) unexcused: Jason Binstock

- 2. Pledge of Alliance
- 3. Citizen Comments; Lisa Neumann
- 4. A motion to accept the March 8, 2023 minutes was made by Alderperson Olson and second by Alderperson Smith. Motion carried.
- 5. A motion was made by Alderperson Smith to table discussion on CDA Fund Balance since there is no attendance by City Comptroller to report on CDA Fund Balances. Chairperson Lodahl second. Motion carried.
- 6. Discussion with possible action
- 1. Main Street Mayville and Mayville Chamber representative Dawn Gindt updated committee on Holiday Lights. Alderperson Smith made a recommendation to approve the holiday decorations for the City of Mayville and that they do not exceed \$6,000, dependent on the available CDA Funds. Alderperson Olson second. Motion carried.
- 2. Discussed Residential Incentive Payouts for ACH RBHS, LLC. for 1165 Crystal Lane and 777 Clark Street. Alderperson Smith made a motion to approve payments to ACH RBHS, LLC. for homes on 1165 Crystal Lane and 777 Clark Street. Chairperson Lodahl second. Motion carried.
- 7. A Motion to adjourn was made by Alderperson Smith and second by Chairperson Lodahl. Motion carried. Meeting adjourned at 6:15 p.m..

Minutes submitted by Lisa Neumann 4/26/23

# Attachment: 07062023 Email from D Rash (5070: Discuss, with Possible Action, Debra Rash's Request for Payment in Deviation from Facade

### **Anastasia Gonstead**

From: Anastasia Gonstead

**Sent:** Friday, July 14, 2023 9:28 AM

To: D Rash

**Subject:** RE: Facade Application

As this would be a variation from what is outlined in the Community Development Authority Façade Improvement Program, I do not have the authority to approve that. What I can do, however, is put the request on this month's agenda.

I will have the request for this variation from program added for consideration at the July 26, 2023 Community Development Authority. Meeting is at 6PM at Mayville City Hall. You will need to be present to explain the current situation and your request.

Thank you!

Sincerely,

# Anastasia Gonstead

City Clerk
City of Mayville
PO Box 273
15 S School St, Mayville, WI 53050
(P) 920-387-7900 ext 1203





www.mayvillecity.com

From: D Rash <rashdlwyr@yahoo.com> Sent: Friday, July 14, 2023 9:16 AM

To: Anastasia Gonstead <cityclerk@mayvillecity.com>

**Subject:** Re: Facade Application

Good morning, the address is 119 South Main Street, Mayville 53050.

It was approved in October 2022.

Thank you.

Sent from my iPhone

On Jul 14, 2023, at 9:44 AM, Anastasia Gonstead <cityclerk@mayvillecity.com> wrote:

Good morning, Mr. Rash,

As I was not here for the history of this façade grant, could you please inform me which property address this is in reference to?

Sincerely,

### Anastasia Gonstead

City Clerk
City of Mayville
PO Box 273
15 S School St, Mayville, WI 53050
(P) 920-387-7900 ext 1203
(F) 920-387-7919



www.mayvillecity.com

From: D Rash < rashdlwyr@yahoo.com> Sent: Thursday, July 13, 2023 8:36 PM

To: Anastasia Gonstead <cityclerk@mayvillecity.com>

Subject: Fw: Facade Application

Attn: Ms. Agonstead: FYI

---- Forwarded Message -----

From: D Rash < rashdwyr@yahoo.com > To: Sara Decker < sdecker@mayvillecity.com > Sent: Thursday, July 6, 2023 at 04:08:41 PM CDT

Subject: Fw: Facade Application

Hi Sara, following up relative to the \$5K facade grant awarded by the City last fall.

Due to impending inclement weather at the time, if you recall, I requested whether I could provide receipts next Spring/Summer. I.e. I made a substantial down payment for exterior front windows; given the size of the windows, they were custom ordered and I expect installation within the next three months.

Can I send evidence of the down payment for the \$5K reimbursement. The total cost of the windows exceeded \$30K, and I made a \$12K deposit.

I also plan to have the front and rear building tuck pointed and front building trim painted, however waiting on estimates as I hope to work with a local contractor/downtown business.

Let me know, thanks much!

D. Rash

---- Forwarded Message -----

From: Sara Decker < sdecker@mayvillecity.com >

To: D Rash < rashdlwyr@yahoo.com >

Sent: Monday, October 17, 2022 at 11:32:27 AM CDT

Subject: Facade Application

I received your application for the façade improvement grant. I will have that item on the CDA agenda on 10/26 at 6:00 p.m. Please plan on attending the meeting, if possible. The committee will discuss the project with you at that time.

Let me know if you have any questions prior.

Thanks,

Sara Decker, WCMC

City Clerk

City of Mayville

**PO Box 273** 

15 S School St.

Mayville, WI 53050

920-387-7900 Ext. 1203

920-387-7919 Fax



www.mayvillecity.com



# Community Development Authority Façade Improvement Program

Non-Refundable fee of \$100 due at time of Application

### Introduction:

The Façade Improvement Program has been established by the Mayville Common Council and may be utilized in conjunction with the Community Development Authority's Design Grant Program.

### Purpose/Mission:

- To improve the business climate in downtown Mayville and the Central Business District
- To improve the aesthetics along with beautify existing downtown buildings and businesses
- To enhance the quality of life in the Mayville area.

### **Façade Improvement Program:**

Property owners in conjunction with businesses within the Downtown and Central Business District of the City of Mayville are eligible for up to \$5,000 in matching grant funds for improvements to the exterior of their building and improvements visible from the exterior of the building. As a matching grant program, the Community Development Authority will reimburse the property owner for up to 50% of the expense to a maximum grant amount of \$5,000 on a case-by-case basis. All grants will be rewarded to eligible applicants while funds are available. Applicants are eligible for only one grant award per parcel in a 24 month period, unless otherwise approved by the Community Development Authority.

### **Eligible Applicants:**

- Commercial property
- Business property
- Commercial property having a residence
- Residential property
- Non-profit entities (parcel must pay property taxes to the City of Mayville)

within the Downtown or Central Business District of the City of Mayville.

- No application will be reviewed or presented to the Community Development Authority for consideration on behalf of an individual or entity if the grant recipient or landlord (if not the same entity) is delinquent with their City of Mayville Property Taxes or Mayville Utility Bills on any property located within the City.
- Eligible projects must meet the requirements of the Zoning code and design standards identified in the Mayville Municipal Code.
- The building receiving the façade improvement must be structurally sound. If applicable and a building permit is necessary, the building inspector would need to certify the building is sound before receiving the grant.
- No parcel shall receive more than one (1) grant during the 24 month period following the initial grant receipt.

### **Eligible Activities:**

- Downtown and Central Business renovations including but not limited to
  - Signage
  - Awnings
  - Exterior lighting
  - Sand blasting
  - Siding
  - Painting
- Other expenses deemed eligible by the Community Development Authority

### **Ineligible Activities:**

- All interior renovations
- Other expenses deemed ineligible by the Community Development Authority

### **Process:**

- 1. Applications are distributed and collected by the Community Development Authority at Mayville City Hall, Clerk's Office, 15 South School Street.
  - As there are Code restrictions, it is the applicant's responsibility to receive approval from the City's Building Inspector for all projects prior to submission of the application.

- 2. Completed applications, along with contractor estimates and letter from mortgage lender, must be submitted no later than the 1<sup>st</sup> Monday of the month in order to be considered at the Community Development Authority meeting for that month. Applicants must attend the scheduled Community Development Authority meeting. Regular Community Development Authority meetings are held the 4th Wednesday of every month at 6:00 pm, Mayville City Hall, Common Council Chambers.
- 3. Notification of approval/denial will be provided to the applicant by the Community Development Authority within ten (10) days following the meeting. Note that the project must be approved prior to any of the work taking place.
  - Failure to have prior approval from the Community Development Authority may result in a denial of the funding request for the qualifying project.
- 4. All projects must be underway within 120 days of grant approval.
- 5. Appropriate documentation such as invoices, must be submitted to the City Clerk for the fund reimbursement upon completion of the project. All reimbursable expenses must be within 180 days of the grant approval.
- 6. If the projects are not completed in accordance with the requirements and time schedule identified, then the applicant must reappear to request approval for an extension.
- 7. Façade Improvement grant recipients must post the Community Development Authority sign in their business window for 60 days following receipt of grant money.

### **Applications:**

- Complete Community Development Authority Façade Improvement Program Application (attached)
- Complete Release of Information letter (attached)
- Submit contractor estimates for proposed project
- Submit letter from mortgage lender (if applicable) documenting good standing

### **Design Guidelines:**

All applicants shall utilize the design standards set forth in the City Guidelines for designing improvements to buildings. These design criteria\_will be recommended by the Community Development Authority to the Common Council.

### • Purpose & Intent:

- It is the general intent of the Community Development Authority to renovate, preserve and maintain properties within the redevelopment area of the City of Mayville through a process of design review in order to:
  - Encourage urban design excellence
  - Integrate urban design and preservation of Mayville's heritage into the process of redevelopment
  - Enhance the character of the City of Mayville business and residential community

### Applicability:

- Context: The facility is designed in a manner that is mindful of and complementary to the existing building and natural environment.
- Harmony: The facility uses materials, forms and colors that serve as unifying elements with the surrounding buildings and natural environment.
- Compatibility: The facility should be compatible with nearby building architectural scale, color, rhythm and proportions.
- Building Design: All buildings shall be designed with attention and sensitivity to the historical, architectural and physical context in which they are located.
- Façade: Façades should exhibit rhythms similar to those found in adjacent structures.
- Colors: Color selections of exterior surfaces, materials and equipment should not detract from the surrounding area. Neon and florescent tones are prohibited.
- Awnings: Awnings and canopies are encouraged. If provided, they should be designed as an integral component of the building façade.
- Signage: Placement of signs shall not be unduly obscure or interfere with sight lines to other properties. Signs should be architecturally compatible and contribute to the character of the area through incorporation of tasteful presentation.
- Historic Preservation: Preservation of unique historic or architectural landmarks is encouraged.



# Community Development Authority Façade Improvement Program Application

Applicant information:			
Name(s):			
Phone # (cell):	(home):	(work):	
Residential Address (stre	et, city, state, zip):		
Email:			
<b>Business Information:</b>			
Business Name:			
Business Address:			
Business Phone #:			
Type of Business:			
Check One:	Individual	Partnership	Corporatio
Name of Partners/Corpo	rate Officers:		
Property Owner:		Check if the same as Applicant	
Name(s):			
Phone # (cell):	(home):	(work):	
Residential Address (stre	et, city, state, zip):		

Email: \_

Project Information:
Description of proposed project (attach photographs, project plans or drawings):
How does this project meet the purpose/mission of the Façade Improvement Project:
Estimated start date:Estimated completion date:
Project Budget:
Total Cost:
Total Cost requesting from grant:
Source of other funding:
Source of other familing.
Applicant(s) signature(s):
Date:
For Office Use Only
Date received in Clerk's Office:
Received by:
Date of Next CDA meeting:

# Community Development Authority Façade Improvement Program Release of Information Letter

Date
To:
City of Mayville
City Clerk
15 S. Main St.
PO Box 273
Mayville, WI 53050
To Whom It May Concern:
I hereby authorize the Mayville Community Development Authority (CDA) permission to share all application materials with CDA members who will be reviewing my application. I acknowledge that information provided to the CDA may be released upon request in compliance with the open record requirements and in accordance with the freedom of information act. I acknowledge that I am to attend the CDA meeting in which this request will be reviewed and that the City of Mayville will notify me of that meeting.
Name (print):
Signature:
Date:



Kim Olson Alderperson

Bob Smith Alderperson

Matthew Weisensel

Jason Binstock

# CITY OF MAYVILLE COMMUNITY DEVELOPMENT AUTHORITY REGULAR MEETING AGENDA WEDNESDAY, OCTOBER 26, 2022 6:00 PM CITY HALL

Nicolas Lodahl Michael Hansen Lisa Neumann

### I. CALL TO ORDER

Dawn Gindt, Debra Rash, Mike Hansen, Bob Smith, Jason Binstock, Nick Lodahl, Sara Decker, Kim Olson, Melissa

No Matthew or Lisa

- II. PLEDGE OF ALLEGIANCE—WITH MOMENT OF SILENCE FOR FELIX
- III. CITIZENS COMMENTS—NONE.
- IV. CONSENT AGENDA
  - 1. Approve the Minutes of the August 24, 2022 Meeting—Kim, bob, unanimous.
- V. DISCUSS CDA FUND BALALNCES—ONLY CHANGE WAS \$5,000 TO Bob, nick-approve fund balances.

### VI. OTHER ITEMS OF DISCUSSION/POSSIBLE ACTION

- 1. Discuss/Approve Extension of Facade Improvement Grand: Marxman Outdoors Bob, nick extend to the beginning of 2023.
- 2. Discuss/Approve Façade Improvement Grant: Reimagined Red Rooster—Debra present.

\$5,000 is the max. Ruedebush building. Exterior façade, clean brick, tuck point and pint trim. Replace the windows. Estimates provided. Likely can't begin until early spring. Approve it starting January 2023—if can't get it done from there then will apply for an extension.

Bob and kim. \$5,000.

Already has done electrical and painting. Repurpose/upcycle—will be a commercial space. 5-0.

3. Update on Spectrum Reach Advertising Plan—read email and looked at reports from Lisa.

The commercials are doing well. Hard to measure how many people end up in Mayville after viewing the commercials.

3. Discuss with Possible Action Goals and Recommendations from the Housing and Economic Development Strategy

Melissa—explained the housing and economic adjustment strategy.

4. Discuss with Possible Action Grant Opportunities for Splash Pad—kim has been working on this for the last 8 years. Talked to other cities. Can't afford an outdoor swimming pool—we have the indoor one at the TAG. We are in dire need of a splash pad for our community. Hasn't found any grants. Melissa-expert on grants. Need to have a plan. More so a Park & Rec dept—need to start thinking about it.

Nick-should be a park & rec thing. no problem Melissa working with them-grants and things with that. Would need to look at contract. Splash pad isn't going to happen until you get people together like the library.

Mayor is working on a steering committee.

BD. \$1.4 million—already had the filtration from it. Pool \$3-\$5 million.

Before covid—New Lisbon built one off of their aquatic center-\$17,000-Neuman Pools from Beaver Dam.

Bob-Nick is right. Wife started the idea. That has been going on 10 plus year. Before that wanted a dog park-get a group together-fundraises and comes up with plans-that's the way that it happens.

Some kind of grants for community recreation.

Look for donations.

Melissa-some grant funds, possibly TIF.

Kim has 2 other key people that are very interested.

Kids grow up and they lose interest.

No problem with melissa connecting with the Parks and Rec if someone puts together a plan.

6. Set Next Meeting Date/Time—Wednesday, January 25th.

### VII. ADJOURNMENT


Chairperson

NOTE: Persons with disabilities requiring special accommodations for attendance at the meeting should contact City Hall at least one (1) business day prior to the meeting.



# Community Development Authority Façade Improvement Program Application

Applicant Information:				
Name(s):	r L. Rash			
Phone # (cell): <b>4146\$</b>	<b>3883</b> (home):	(wor	·k):	
Residential Address (street,	city, state, zip):	1 W28362 Hic	Kg Roas	
Email: Cashd lwy	10 yakore	om Han	Hard Wi	- 1307 d
Business Information:				
Business Name:Business Address:	-annimal	Rad I wash	10	
Business Name:	Ing no	C L - c +	Manual 10	TIDAPIN
Business Phone #: 416	- 651-238	12	<u> </u>	
Type of Business:	poss upayal	& custom Pali	A funit	we to Ho
Check One:	Individual	Partnership	Con	rporation 🔑
Name of Partners/Corporate Officers:				
Property Owner:		Check if the same as	S Applicant	
Name(s):				
Phone # (cell):	(home):	(wor	·k):	
Residential Address (street,	city, state, zip):			
Fmail:				



Project Information:
Description of proposed project (attach photographs, project plans or drawings):
- lagaic raplace windows, frame trim, install, accombly
- Repaint blog. trim, frame Inter, mortered, exterior
How does this project meet the purpose/mission of the Façade Improvement Project:
- In course 6 reader community to embrace support local
- e A hance downtown overthet cs, businesses,
- Brantily do untour, revival
Proximity to mouse, beautiful Local River
Estimated start date: Nowahar 22 Estimated completion date: Smin 23
( weather.
Project Budget:
Total Cost: \$35,000.00
Association Association
Total Cost requesting from grant:
Source of other funding:
Applicant(s) signature(s):
12/11/20
Date:
For Office Use Only
Date received in Clerk's Office:
Received by:
Date of Next CDA meeting:

# Community Development Authority Façade Improvement Program

Release of Information Letter

Date: 10/4/22

To: City of Mayville City Clerk 15 S. Main St. PO Box 273 Mayville, WI 53050

To Whom It May Concern:

I hereby authorize the Mayville Community Development Authority (CDA) permission to share all application materials with CDA members who will be reviewing my application. I acknowledge that information provided to the CDA may be released upon request in compliance with the open record requirements and in accordance with the freedom of information act. I acknowledge that I am to attend the CDA meeting in which this request will be reviewed and that the City of Mayville will notify me of that meeting.

Name (print): _	Debra L.	fash
Signature:		
Date:	10/	4/22


( 19 ( ) m

# Correct Aerial Exterior Mayville Building Photo

From: D Rash (rashdlwyr@yahoo.com)

To: rashdlwyr@yahoo.com

Date: Monday, September 19, 2022 at 05:00 PM CDT





### **PROPOSAL**

Debra Rash

rashdlwyr@yahoo.com

To:

Bidding Section(s): Painting

119 S. Main St. Mayville

Exterior Refresh Project:

35297 Proposal #:

6/15/22 Date:

**Estimator:** Kevin Chmielewski

\$10,490.00 Base Bid:

> TEN THOUSAND FOUR HUNDRED **NINETY DOLLARS**

If a Waiver of Subrogation is required ADD SUM OF: \$75.00

TERMS: Ninety percent to be paid during the progress of the work, the balance to be paid upon satisfactory completion of all work contracted.

We propose to furnish labor, material, tools, and equipment to do the Painting work as follows:

Wash items to be painted, scrape any loose paint, spot prime bare areas, and apply 2 coats of 100% acrylic exterior enamel to windows, pink band under the windows, pink accents under the windows, and yellow painted items under the windows.

Proposal does not include painting any of the red brick, or painted items above the windows.

**ADD SUM OF:** \$990.00 Alternate: Paint the yellow letters and 91 above the windows

APPROVED:

DATE:

# RASH, DEBRA RASH, DEBRA

Quote #: YG3SERU

A Proposal for Window and Door Products prepared for: Shipping Address:
LISBON STORM SCREEN & DOOR
5006 W Lisbon Ave
Milwaukee, WI 53210-2853

Featuring products from:

**MARVIN** 



LANCE ELLIS LISBON STORM SCREEN & DOOR 5006 W LISBON AVE MILWAUKEE, WI 53210-2853 Phone: (414) 445-8899

Email: lance@lisbonstorm.com

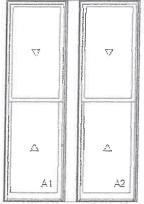
This report was generated on 6/1/2022 10:28:46 AM using the Marvin Order Management System, version 0003.14.00 (Current). Price in USD. Unit availability and price are subject to change. Dealer terms and conditions may apply.

### WE ITEM QUOTES

The following is a schedule of the windows and doors for this project. For additional unit details, please see Line Item Quotes. Additional charges, tax or Terms and Conditions may apply. Detail pricing is per unit.

Line #1	Mark Unit: FRONT WINDOWS	Net Price:		3,718.38
Qty: 7		Ext. Net Price:	USD	26,028.66

### **MARVIN**



As Viewed From The Exterior

**Entered As: FS** MO 66 1/2" X 101 1/4" FS 66" X 101" RO 67" X 101 1/2"

**Ebony Clad Exterior** Painted Interior Finish - Designer Black - Pine Interior 2W1H - Rectangle Assembly **Assembly Frame Size** 66" X 101" Assembly Rough Opening 67" X 101 1/2" Unit: A1

Ultimate Double Hung G2 Basic Frame 30" X 101" Rough Opening 31" X 101 1/2" Top Sash **Ebony Clad Sash Exterior** Painted Interior Finish - Designer Black - Pine Sash Interior IG-1 Lite Low E2 w/Argon Black Perimeter Bar Ogee Interior Glazing Profile Bottom Sash

Ebony Clad Sash Exterior Painted Interior Finish - Designer Black - Pine Sash Interior IG - 1 Lite Low E2 w/Argon

Ogee Interior Glazing Profile Black Interior Weather Strip Package Black Exterior Weather Strip Package

Matte Black Non-Tilt Sash Lock Matte Black Top Sash Strike Plate Assembly Color

Aluminum Screen Ebony Surround Bright View Mesh \*\*\*Screen/Combo Ship Loose

Black Perimeter Bar

Ultimate Double Hung G2 Basic Frame 30" X 101" Rough Opening 31" X 101 1/2"

Top Sash

Ebony Clad Sash Exterior

Painted Interior Finish - Designer Black - Pine Sash Interior

IG - 1 Lite

Low E2 w/Argon

Black Perimeter Bar

Ogee Interior Glazing Profile

Bottom Sash

Ebony Clad Sash Exterior

Painted Interior Finish - Designer Black - Pine Sash Interior

IG - 1 Lite

Low E2 w/Argon

Black Perimeter Bar

Ogee Interior Glazing Profile

Black Interior Weather Strip Package

Black Exterior Weather Strip Package Matte Black Non-Tilt Sash Lock

Matte Black Top Sash Strike Plate Assembly Color

OMS Ver. 0003.14.00 (Current)

Aluminum Screen

Ebony Surround

Bright View Mesh

\*\*\*Screen/Combo Ship Loose

Vertical Solid Space Mull 6"

Standard Mull Charge

4 9/16" Jambs

Nailing Fin

\*\*\*Note: This configuration meets a minimum structural performance of DP 20 through either physical testing or calculations in accordance with AAMA 450 and building code requirements. Mull certification ratings may vary from individual unit certification ratings. Reference the mulling chapter of the ADM for additional information.

\*\*\* Note: Unit Availability and Price is Subject to Change

Project Subtotal Net Price: USD 26,028.66

5.500% Sales Tax: USD 1,431.58

Project Total Net Price: USD 27,460.24

Processed on: 6/1/2022 10:36:00 AM



235 West Scott Street Fond du Lac, WI 54935 (920) 923-0721

info@wrightwaybuilt.com www.wrightwaybuilt.com

06/03/2022

Quote #: #49911

Customer: Debra Rash

414-651-2332

**Address of Property:** 

119 S Main St

Mayville, WI 53050

Salesperson:

Jon Fuhrmann

(920) 948-2086

jfuhrmann@wrightwaybuilt.com

Your Infinity from Marvin Window Solution Includes: 

Infinity from Marvin Certified Installer

Green Seal Certified 

BBB Accredited 

NO Subcontractors 

Fully Licensed and Insured

Gold Certified Indoor Air 

Local Service

Infinity is backed by Marvin Windows and Doors, an industry leader since the 1930's

### **Description of Quote:**

- Insert replacement windows in 14 openings within the building.

LIST PRICE:

\$46,064.90

**DISCOUNTS:** 

\$8,106.56

TOTAL INVESTMENT:

\$37,958.34

(TAX INCLUDED)

**INITIAL INVESTMENT:** 

\$15,000.00

(PERMITS TO BE ADDED)

**UPON COMPLETION:** 

\$22,958.34

(Note: this proposal may be withdrawn by us if not accepted within 30 days.)



## **Installation Method:**

Insert Installation: Yes	Opening Qty:14
- Remove and dispose of existing windows Insulate	around window with %" foam tape (does not absorb
water) Through jamb installation. — Interior stops as	needed. – Quadruple silicone sealant system
- Deluxe wrap: wrap existing exterior trim in metal; all	pends in one piece of metal tucked into trim. (Except
certain colors upon request). Wrap Color: Bla	ck (Eb)
Full Frame Install: NO	Opening Qty:
- Remove and dispose of existing windows. — Insulate	around window with ¼" foam tape (does not absorb
water) Caulk interior between window frame and RG	O for air seal Through jamb installation - New casin
and jamb installation.	
Casing Style: Wood Species:	Paint/Stain Color:
Full Frame with Nail Fin Install: NO	Opening Qty:
- Remove and dispose of existing windows. — Install flex	c-wrap flashing on the rough opening sill, and tape nail
fin for air seal. $-$ Insulate around window with $lambda''$ foam	tape (does not absorb water) - Caulk interior between
window frame and RO for air seal Through jamb insta	llation - New casing and jamb installation.
Casing Style: Wood Species:	Paint/Stain Color:
Window Quantity to be stained by Wrightway:N/ - Customer understands that stained or painted items may no darkness.	
Job to be started $\frac{20}{}$ to $\frac{26}{}$ weeks after receipt o	f the contract and down payment.

14 x \$1,802.13

(10% Promo, Kevin Schott Referal Discount) \$2,187.00

Exterior Visualization Drawing



Interior Visualization Drawing

### 1-1DH

### **Options**

Description:

Product Category:

Frame Type:

Product:

Unit:

Number Wide:

Unit Type:

Measurement Type:

Overall Frame Width:

Overall Frame Height:

Frame Width:

Configuration:

Sash Split:

Exterior Color:

Interior Color:

Hardware Color:

Lift Options:

Interior Weatherstrip Package:

Glass Surface:

Tempered:

Obscure:

Perimeter Bar Color:

Grille Type:

Grille Pattern:

Screen Type:

Screen Mesh Type:

Exterior Screen Surround:

Assembly Inside Opening:

Assembly Masonry Opening:

Glazing Configuration:

Laminated:

Gas Fill:

Capillary Tubes:

Window Opening Control Device (WOCD):

Jamb Size:

Screen/Combo Ship Loose:

Request Assistance?:

Insert UI: 130 - 169 (2nd Story):

Infinity Insert Double Hung

Windows

Insert

Double Hung

Insert Double Hung

7

Complete

Frame Size

30

68

30

Double Hung

Standard

Ebony

Ebony

Matte Black

Sash Lift

Black

Low E2

No

None

Stainless

None

None

Extruded Full Screen

Charcoal Hi-Transparency Fiberglass Mesh

Ebony

Inside Opening 30 3/8" x 68 1/4"

Masonry Opening 30 1/2" x 68 1/4"

Standard Clazing

No

Argon Gas

No

No

31/4"

No

No



Exterior Visualization Drawing



Interior Visualization Drawing

### 2 - 1 DH Pic

### **Options**

Description:

Product Category:

Frame Type:

Product:

Unit:

Number Wide:

Unit Type:

Measurement Type:

Overall Frame Width:

Overall Frame Height:

Frame Width:

Configuration:

Exterior Color:

Interior Color:

Glass Surface:

Tempered:

Obscure:

Perimeter Bar Color:

Grille Type:

Grille Pattern:

Assembly Inside Opening:

Assembly Masonry Opening:

Glazing Configuration:

Laminated:

Gas Fill:

Capillary Tubes:

Jamb Size:

Request Assistance?:

Time to Mull Window:

Infinity Insert Double Hung Picture

Windows

Insert

Double Hung

Insert Double Hung Picture

7

Complete

Frame Size

30

33.625

30

Picture

Ebony

Ebony

Low E2

No

None

Stainless

None

None

Inside Opening 30 3/8" x 33 7/8"

Masonry Opening 30 1/2" x 33 7/8"

Standard Glazing

No

Argon Gas

No

3 1/4"

No